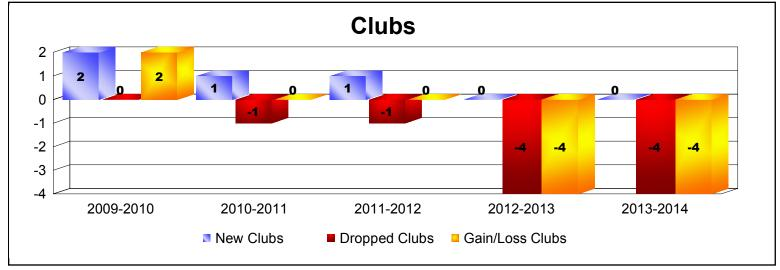
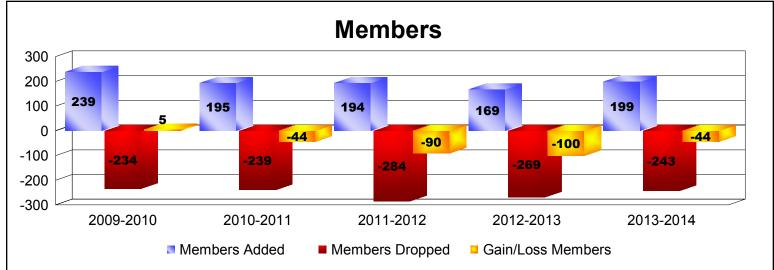
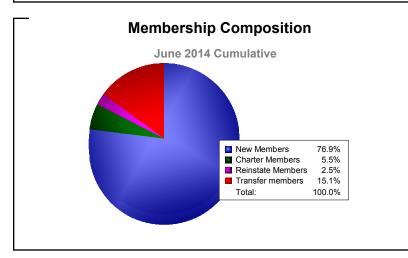
District 33 S

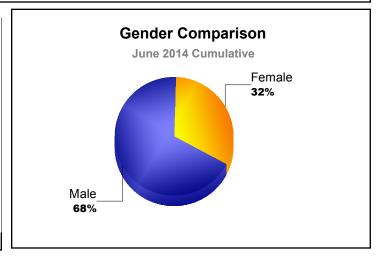
As of June 2014 Cumulative

Year	New Clubs	Dropped Clubs	Gain/ Loss Clubs	New Members	Charter Members	Reinstate Members	Transfer Members	Total Member Added	Total Members Dropped	Gain/ Loss Members
2009-2010	2	0	2	164	50	13	12	239	-234	5
2010-2011	1	-1	0	156	21	9	9	195	-239	-44
2011-2012	1	-1	0	155	27	5	7	194	-284	-90
2012-2013	0	-4	-4	143	1	13	12	169	-269	-100
2013-2014	0	-4	-4	153	11	5	30	199	-243	-44
Average	1	-2	-1	154	22	9	14	199	-254	-55









MBR0065 Page 1 of 1 9/2/2014 12:28:58PM